# Department of Revenue and Taxation Dipâttamenton Kontribusion yan Adu'ânâ Citizen Centric Report

MISSION STATEMENT

To provide the Taxpayers of Guam top quality service by helping them to understand and meet their tax and licensing responsibilities by applying the Tax and Licensing Laws of the Guam Code Annotated (GCA) and the Guam Territorial Income Tax Code (GTITC) with fairness and integrity to all.

#### GUAM TAX STRUCTURE

The U.S. Congress created the Territorial Government of Guam as a separate taxing jurisdiction by enactment of the Organic Act of Guam in 1950. Section 31 of the Act provides that the income tax laws in force in the United States shall be the income tax laws of Guam, substituting Guam for the United States where necessary and omitting any inapplicable or incompatible provisions. The U.S. Internal Revenue Code with such changes constitutes the Guam Territorial Income Tax Law.

There is the usual range of other types of local taxes such as, liquor, tobacco, gasoline, real property, gross receipts, use, and hotel occupancy. However, there is only one taxing authority in the Territory, the Government of Guam. There are no separate municipal, county, school district or improvement district taxes. Also, there is no general sales tax imposed directly on the consumer.

# GOALS and OBJECTIVES

- Increase enforcement efforts to establish and maintain public confidence in the tax system of Guam.
- To increase taxpayer awareness of tax law and reporting responsibilities in achieving a high degree of voluntary compliance.
- Increase efforts to regulate holders of licenses (business, insurance, banking, securities, motor vehicle, and alcohol) for the protection of the consumers of Guam from unsafe, unsound and unfair practices.
- To improve e-commerce options
- To provide quality services in a cost-effective and timely manner



JOHN P. CAMACHO Director





MARIE M. BENITO Deputy Director

DIVISIONS and STAFFING

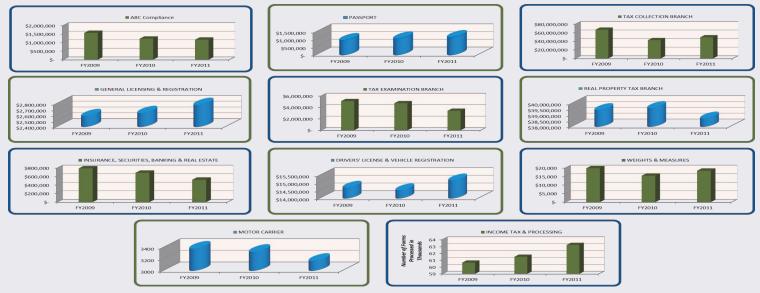
	FY09	FY10	FY11
EXECUTIVE DIRECTION			
Director's Office	5	5	6
Passport	3	4	4
Technical Research & Appeals Bureau	3	3	3
Systems & Programming Support	5	5	3
TAX ENFORCEMENT DIVISION			
Criminal Investigation Branch	6	5	6
Tax Examination Branch	18	18	24
Collection Branch	23	22	29
TAXPAYER SERVICE DIVISION			
Income Tax Assitance & Processing Branch	12	12	14
Electronic Data Processing/SWICA Branch	9	7	9
Business Privilege Tax Branch	7	7	8
Accounting Branch	7	6	7
Central Files Branch	5	6	7
REAL PROPERTY TAX DIVISION			
Appraisal	7	9	9
Assessment	5	7	7
REGULATORY DIVISION			
Insurance, Banking, Securities & Real Estate	6	8	8
General Licese & Registration	6	6	6
Compliance	5	4	4
Weights & Measures	3	3	3
MOTOR VEHICLE			
Driver's License Examination	9	8	7
Vehicle Registration	9	9	9
Motor Carrier Safety Assistance Program	8	7	7
TOTAL	<b>161</b>	161	180

Figures indicated above are based on Department Staffing Pattern.



# PERFORMANCE ACCOMPLISHMENTS

	2009		2010		2011				
ACTIVITIES	Count		nount Assessed or Collected	Count	nt Amount Assessed or Collected		Count	Amount Assessed or Collected	
Alcohol Beverage Licenses	1,111	\$	741,585	1,027	\$	770,800	978	\$	722,000
ABC Cards	1,785	\$	30,675	2,142	\$	33,660	1,741	\$	28,285
Amusement Devices	1,421	\$	375,081	1,716	\$	386,245	1,969	\$	381,667
Recreational Facilities	350	\$	414,139	233	\$	30,388	329	\$	32,031
Total Performance: ABC Compliance Branch	4,667	\$	1,561,480	5,118	\$	1,221,092	5,017	\$	1,163,983
Business Licenses	20,783	\$	1,885,614	18,151	\$	1,898,356	20,888	\$	1,944,808
Tobacco Licenses	485	\$	54,793	447	\$	51,901	543	\$	60,575
Reg. of Corporations & related documents	8,403	\$	649,136	7,808	\$	692,545	8,794	\$	777,700
Total Performance: Business License Branch	29,671	\$	2,589,543	26,406	\$	2,642,802	30,225	\$	2,783,083
Insurance Licenses	1,323	\$	226,890	1,318	\$	263,245	1,810	\$	178,975
Securities Licenses	1,005	\$	505,400	773	\$	361,950	571	\$	281,950
Real Estate Licenses	219	\$	44,440	222	\$	44,020	238	\$	48,000
UCC Filings	623	\$	13,870	695	\$	17,260	634	\$	14,840
Total Performance: ISB Branch	3,170	\$	790,600	3,008	\$	686,475	3,253	\$	523,765
Passport Applications - Adults	6,587	\$	591,375	6,773	\$	652,160	5,912	\$	738,845
Passport Applications - Minors	4,392	\$	373,320	4,674	\$	411,890	3,996	\$	419,580
Total Performance: Passport Branch	10,979	\$	964,695	11,447	\$	1,064,050	9,908	\$	1,158,425
Income Tax Examinations	328	\$	1,332,200	545	\$	3,920,198	689	\$	3,099,917
Business Privilege Tax Examinations	9	\$	3,758,349	33	\$	805,137	7	\$	301,259
Total Performance: Examination Branch	337	\$	5,090,549	578	\$	4,725,335	696	\$	3,401,176
Driver's Licenses	43,824	\$	1,055,545	40,269	\$	964,209	36,060	\$	889,004
Learners Permits	5,070	\$	50,700	4,778	\$	47,780	4,577	\$	45,770
Vehicle Registrations	105,727	\$	13,615,868	103,803	\$	13,542,652	109,842	\$	14,260,599
Total Performance: DMV	154,621	\$	14,722,113	148,850	\$	14,554,641	150,479	\$	15,195,373
Collection of Income Taxes		\$	26,440,712		\$	26,788,584		\$	30,259,605
Collection of Bus. Privilege Taxes		\$	40,307,419		\$	15,603,512		\$	18,795,994
Total Performance: Collection Branch		\$	66,748,131		\$	42,392,095		\$	49,055,599
Real Property Tax Collections	53,611	\$	19,219,249	52,256	\$	19,062,029	53,675	\$	19,690,817
Real Property Tax Assessments	64,633	\$	20,248,100	61,603	\$	20,580,933	65,748	\$	19,046,683
Total Performance: Real Property Tax Branch	118,244	\$	39,467,349		\$	39,642,962		\$	38,737,500
Scales	482	\$	2,992	469	\$	2,808	491	\$	3,607
Gas Pump Meter	1,178	\$	11,780	809	\$	8,090	1,058	\$	10,580
Taxi Meters	251	\$	5,020	227	\$	4,540	209	\$	4,180
Total Performance: Weights & Measures	1,911	\$	19,792	1,505	\$	15,438	1,758	\$	18,367
Inspections	3,385			3,330			3,174		
Total Performance: Motor Carrior	3,385			3,330			3,174		
Forms 1040, 1040A, 1040EZ filed as of 12/31/11	60,636		61,492		63,235				
Forms 1040, 1040A, 1040EZ processed as of 12/31/11		6	0,622		6	51,476		63,200	



#### NOTES:

- 1. All counts and dollar amounts are fiscal year based with the exception of Individual Income Tax Forms filed and processed which are based on calendar year.
- 2. 2010 CCR Performance Measures were based on calendar year figures.
- 3. RRA98 provides that *in no event*, Tax Enforcement performance measures are not to be used for any purpose involving setting production and/or dollar Goals, employee performance ratings, making related enforcement

assessments or collections, or otherwise to undermine fair treatment of taxpayers.

- 4. The collection or assessments above may include applicable taxes, interest, penalties, credits or other related charges within its Branch as authorized.
- Tax Examination \$ figures are "net" production computed as: Agreed & Unagreed Deficiencies, (*Less*): Over-Assessments- *inclusive of addl. Claims allowed per an Audit, Plus:* Claims Denied, *Plus:* Applicable Penalties.



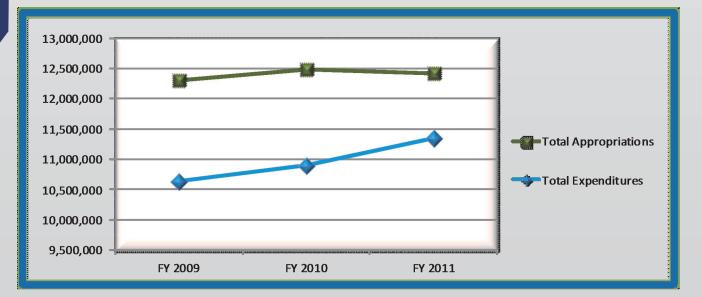
# FINANCIAL STATEMENT

### **BUDGET APPROPRIATIONS**

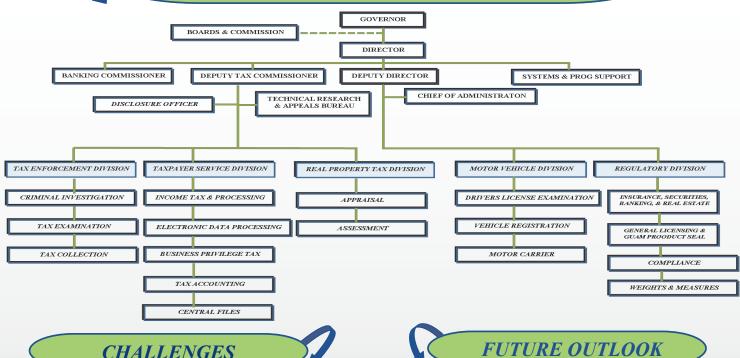
	FY 2009	FY 2010	FY 2011
General Fund	7,940,000	8,533,800	9,695,905
Tax Collection Enhancement Fund	771,706	755,482	783,738
Federal Grant Fund	350,000	350,000	350,000
Better Public Service Fund	1,550,639	1,542,232	1,585,109
Principal Guam Income Tax Attorney	300,000	300,000	0
Computer System Upgrade/Integrated	4,247	47	0
Process Stimulus Tax Rebates	384,425	31	0
Real Property Assessment Bond	1,000,000	1,000,000	0
Monitoring Hotel Occupancy Tax	1,266	0	0
Monitoring Tobacco and Alcohol	594	0	0
Safe Home/Streets	413	0	0
Banking and Insurance Enforcement Fund	0	0	0
Sale and Measure of Petroleum	0	0	0
Total Appropriations	12,303,290	12,481,592	12,414,752

#### EXPENDITURES

	FY 2009	FY 2009 FY 2010				
Personnel	7,534,685	8,027,388	8,461,483			
Travel	86,270	2,250	8,263			
Contractual Services	1,741,110	1,517,102	1,395,240			
Office Space Rental	1,087,782	1,247,368	1,211,495			
Supplies & Materials	64,502	31,686	126,016			
Equipment	15,054	1,350	74,328			
Utilities	4,334	66,266	66,933			
Capital Outlay	49,900	0	0			
Miscellaneous (Sub-Recipient/Grants)	48,789	0	0			
Total Expenditures	10,632,426	10,893,410	11,343,758			



# ORGANIZATIONAL CHART



- Limited staff in many areas which result in compromised delivery of effective Departmental services to our island community.
- The prolonged length of time to hire newly authorized Full-Time employees in replacing those who have resigned or retired.
- To pay income tax refunds in a timelier manner to our Guam taxpayers.
- To timely assess and collect on all tax receivables for the revenues necessary in the operations of our Government.
- To collect Statistical data for managing Government cash flows and bond financing.
- Planning and scheduling Departmental training programs due to limited resources such as training personnel, training material, facilities and equipment.

- To install the GPAS and Tax Mapping System
- to Real Property Tax Division by calendar year end and commence the property revaluation as required by law.
- Await approval from Department of Interior, Office of Insular Affairs for the Technical Assistance Grant to upgrade the I Series computer system for growth and expansion in E-Services for utilization by the public and for the processing/collection efficiency of all taxes.
- To decrease waiting time for customers by identifying solutions such as computer kiosks for those wishing to conduct e-services but do not have access to computers.
- To restore public confidence in the Department's tax system through aggressive collection efforts, increased referral of civil and criminal cases, and the timely payment of tax refunds.

#### **REFERENCES:**

- Mission Statement, G&O, and Tax Structure: DRT Performance Base Budget Committee, Administrators and, Website https://www.guamtax.com
- <u>Performance Accomplishments</u>: DRT Division Administrator/Supervisor Reports
- Divisions & Staffing and Financial Statement: DRT Website https://www.guamtax.com; data compiled by DRT Chief of Administration Office, Edmond Villanueva.
- <u>Outlook and Future Challenges</u>: Paul Pablo, Deputy Tax Commissioner